

Key Features & Benefits

- ▶ IP65 Rated
- Uniform and consistant color
- ▶ Aluminum die cast housing
- ▶ Excellent thermal design
- ▶ Photocell sensor compatible
- ▶ Universal Voltage 120-277V
- ▶ IP65 Outdoor Rated
- ▶ Operating Temp: -30°F~130°F
- ▶ 50,000 Hours rated average life
- ▶ Available with 3 types of mounting options



Applications

- ▶ Parking Lot Lighting
- ▶ Street Lighting
- ▶ Site Lighting
- Streetscape Lighting
- ▶ Area Lighting



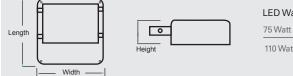


Energy Savings

LED Description	LED Life(hrs)	Equivalent Metal Halide	Metal Halide Life(hrs)	Savings in Energy Cost*
75W	50,000	250 Watt	10,000	\$962
110W	50,000	400 Watt	10,000	\$1595

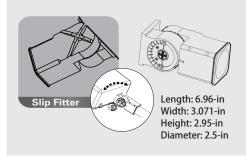
^{*}Based on using LED bulb for 50,000 hrs at 11¢/kWh compared to equivalent fixture

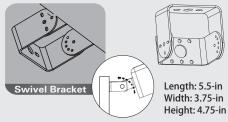
Product Dimensions



LED Wattage	Length (in/mm)	Width (in/mm)	Height (in/mm)	Weight (lbs)
75 Watt	12.15 / 308	12.25 / 311	5.25 / 133	14.11
110 Watt	16.5 / 419	16.5 / 419	7 / 178	23.15

Mount Options







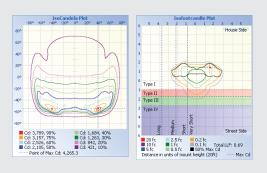


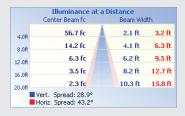
Length: 8.87-in Width: 4.5-in Height: 4.17-in

Item Code	Description	Wattage	Mount	Lumen Output	CRI	Equivalent Wattage	Voltage	Finish	IP65
7114	LED-FXSB75/3S/40K/DB-EA6	75W	6" Extruded	5,898	70	100-150W	120-277	Dark Bronze	•
7118	LED-FXSB110/3S/40K/DB-SF	110W	Slip Fitter	8,574	70	250-400W	120-277	Dark Bronze	•
7119	LED-FXSB110/3S/40K/DB-SB	110W	Swivel Bracket	8,574	70	250-400W	120-277	Dark Bronze	•
7169	LED-FXSB110/3S/50K/WH-EA6	110W	6" Extruded	8,574	70	250-400W	120-277	White	•

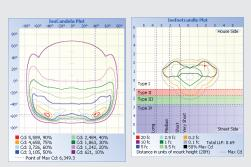
Photometrics

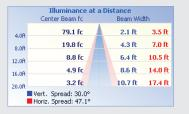






110 Watt





Package



1
1